

MAHATMA GANDHI UNIVERSITY

KOTTAYAM

B.Sc. BIOTECHNOLOGY

SCHEME AND SYLLABUS

OF

CORE AND COMPLEMENTARY COURSES

AS PER THE NEWLY INTRODUCED C.B.C.S PROGRAMME

CONTENTS

Acknowledgement	3
Introduction	3
Objectives	3
Duration of the course	4
Evaluation	4
Scheme	5-7
Syllabus	8-47

(Prepared by Board of Studies and Faculty)

ACKNOWLEDGEMENT

The Board of Studies, the faculty and members of syllabus revision committee expresses sincere gratitude towards the honourable Vice Chancellor, Pro vice Chancellor and the Registrar of Mahatma Gandhi University. The guidelines and expertise provided by the syndicate members and the timely help from the administrative staff are acknowledged.

INTRODUCTION

The BSc Biotechnology Programme offered by M G University provides core and complementary courses as per the regulations of UGC. In the first semester programme, students are introduced to the basics of Life Sciences and the evolution of Biotechnology as a multidisciplinary branch of science. In connection with this, a methodology paper is incorporated in the first semester. As knowledge in Genetics, Cell and Molecular Biology, Biochemistry and Microbiology is essential to explore the principles of Biotechnology, these areas are incorporated as courses in various semesters of the programme. rDNA technology and Biotechnological approaches in Plant Science, Animal science and Environmental Science are constituted as separate courses. Properly designed experiments are incorporated in all semesters to provide ample opportunity for the students to gain sufficient practical knowledge in the subject. Extreme care has also being taken to incorporate essential principles of Environmental services and Ecology into the newly designed curriculum. The syllabus also comprises of choice based courses, electives and complementary courses that are being instrumental in expanding the knowledge domain of the subject.

OBJECTIVES

The syllabus has been designed with the following objectives:

- ➤ The curriculum should provide a platform for understanding basic life science along with advanced topics of Biotechnology.
- ➤ The curriculum should be able to make the students competent in both theoretical and practical aspects of the subject.
- ➤ The curriculum should carry multiple options in terms of electives for incorporating innovative ideas generated in this field.
- ➤ The interdisciplinary nature of the subject is to be incorporated to have option for employment and higher studies.

DURATION OF THE COURSE

Duration of the course is Three years. Each year is divided into two semesters.

EVALUATION

The scheme involves external and internal evaluation which is conducted according to the regulations of Mahatma Gandhi University.

SCHEME OF THE PROGRAMME

Sem	Sl No	Course		Credits	
			Hrs Theory	Lab	
		Common 1 English		_	4
	Core1	BT1CRT01Basic Life Sciences	5	-	4
	Core 2	BT1CRT02Methodology in Biotechnology		_	4
	Core 3	BT1CRP01 PracticaL-Basic Life Sciences		2	2
	Compl1	Biochemistry-1	2	_	2
I Sem	Compl2	Microbiology-1	2	-	2
	Compl3	Practical Biochemistry-1	-	2	1
	Compl4	PracticalMicrobiology -1	-	2	1
		Total			20
		Common 2 English	5	_	4
	Core 4	BT2CRT03 Cell Biology	4	-	4
	Core 5	BT2CRT04 Elementary Chemistry for Biology	4	-	3
	Core 6	BT2CRT05 Evolution & Developmental Biology	2	-	2
	Core 7-	BT2CRP02 Practical- Cell Biology	2	-	2
	Compl5	Biochemistry-2	2	_	2
II Sem	Compl6	Microbiology-2	2	_	2
	Compl7	PracticalBiochemistry-2		_	1
	Compl8	Practical Microbiology-2	2	-	1
		Total			21
	Core - 8	BT3CRT06 Immunology	5	_	4
III Sem	Core 9	BT3CRT07 Genetics	5	_	4
	Core10	BT3CRT08Biostatistics and Computer Application	4	_	3
	Core-11	BT4CRP03– Practical- Immunology and Genetics	3	-	3
	Comp9	Biochemistry-3	2	_	2
	Compl10	Microbiology-3	2	_	2
	Compl11	Practical Biochemistry-3	-	2	1
	Compl12	Practical Microbiology-3	-	2	1

		Total			20
	Core12 BT4CRT09Molecular Biology		5	-	4
	Core13	BT4CRT10 Enzymology	4	-	4
	Core14	BT4CRT11 Biophysics and Bioinformatics	4	-	3
	Core15	Practical Molecular Biology and Enzymology	_	4	3
	Compl.13	Biochemistry-4	2	-	2
IV Sem	Compl 14	Microbiology-4	2	-	2
TV Sem	Compl.15	Practical Biochemistry-4	-	2	1
	Compl.16	PracticalMicrobiology-4	_	2	1
		Total			20
	Core 16	BT5CRT12 Recombinant DNA technology	6	_	4
	Core17	BT5CRT13- Environmental Biotechnology	4	_	4
V Sem	Core 18	BT5CRT14 Animal Biotechnology	6	-	4
	Core 19	BT5CRP05 Practical rDNA Technology and Environmental Biotechnology		5	4
	core 20	Open Course(A/B/C)	4		3
	COIC 20	Open Course(A/B/C)	4	_	3
		Total			19
	Core21	BT6CRT15Plant Biotechnology	5	-	4
VI Sem	Core22	BT6CRT16 Industrial Biotechnology	5	-	4
	Core23	BT6CBT01-Choice Based Course(A/B/C)	5	-	4
		BT6CRP06 Practical Environmental		_	
	Core24	Biotechnology and Plant Biotechnology	_	5	4
	Core25	BT6CRP07 Project and viva voce	-	5	4
		Total			20
	Total Credits				

Open course


- 1. BT5OPT01A- Tissue culture techniques
- 2. BT5OPT01B Biotechnology for sustainable development
- 3. BT5OPT01C IPR and patents

Choice based Course

- 1. BT6CBT01A Bioinformatics
- 2. BT6CBT01B Nanotechnology
- 3. BT6CBT01C Diseases and Diagnostic Biotechnology

Complimentary Course

- 1. BT1CMT01 Cell Biology
- 2. BT2CMT02 Genetics
- 3. BT3CMT03 Molecular Biology and Recombinant DNA Technology
- 4. BT4CMT04 Plant and Animal Biotechnology
- ➤ The programme includes a study tour/field visit and the report about the same should be submitted by each student.



Core 1 - BT1CRT01 BASIC LIFE SCIENCES

Total hours of instruction: 90 Hours/ week: 5 Credit: 4

Module I: 30Hrs

Nutrition-digestive system, mechanism of digestion-enzymes, absorption of carbohydrate, lipid and proteins, storage and mobilization of food reserves, respiration, respiratory system – structure, function, mechanism, Hb - structure and function, regulation of respiration.

Module II: 15 Hrs

Lymphatic system, lymph – functions, Excretion - structure of kidney and nephron, glomerular filtration, urine-normal and abnormal constituents

Module III 15 Hrs

Nervous coordination: Structure of neuron, transmission of nerve impulse, Synapse; structure and function, neurotransmitters: Types and functions.

Module IV: 15 Hrs

Absorption and transport of water: Theories on absorption, macro and micro nutrients, transpiration, Photosynthesis: photosystems, cyclic and noncyclic photophosphorylation, calvin cycle, Rubisco, CAM plants

Module V: 15Hrs

Plant growth regulators-auxin, cytokinin, gibberellin, ethylene, abcisic acid, plant movements-tropic,tactic and nastic movements, photoperiodism, vernalisation.

References:

- 1. Medical Physiology –A C Guyton, J E Hall, Saunders/ Elsevier pub.
- 2. Animal Physiology for BSc and MSc- Mohan p Arora, Himalaya Pub, india
- 3. Medical Physiology- A. B.SMahapatra- Current Books International, IndiaPub.
- 4. Foundation course in Biology- Agarwal, Ane books.
- 5. Text Book of Plant Physiology V Verma, Ane Books
- 6. Fundamentals of Plant Physiology V.K.Jain, S Chand Pub., New Delhi, India.
- 7. Essentials of Modern Biology R C Sobti and VL Sharma, Ane books, New Delhi
- 8. Plant Anotomy, B. P. Pandey. S. Chand & Company Ltd. New Delhi
- 9. Animal physiology- B S Thyagi, S Chand Publishers., India

Core 2 - BT1CRT02 METHODOLOGY IN BIOTECHNOLOGY

Total hours of instruction: 90 Hours/ week: 5 Credit: 4

Module I: 15Hrs

Biotechnology - Definitions, multidisciplinary nature, scope, History of Biotechnology, trends, scope of research, milestones in the development of Biotechnology, Biotechnology in ancient world.

Module II: 20Hrs

Conventional and modern biotechnology: Fermentation- definition. Conventional fermentation practices- marine fermented products, Definition and scope of Bioprocess technology, recombinant DNA technology, Bioinformatics and biorobotics, Genetically modified organisms: merits and demerits. Blue biotechnology, Green biotechnology, White Biotechnology.

Module III: 25Hrs

Major Biotechnology institutes and companies in India, Global trend of biotechnology industry. Introduction to Good Laboratory Practices (GLP), Quality control in manufacturing, Good Manufacturing practices (GMP), Marketing of Biotechnological products, Impact of Biotechnology on society, Biotechnology and IPR.

Module IV: 15Hrs

Human genome project- an introduction, Cloning: technology, merits and demerits. Cloning of buffalo in India, Biotechnology in space research, Artificial cell: synthesis, types and applications.

Module V: 15 Hrs

Nanobiotechnology, applications of nanobiotechnology in medicine and health, Classification of nanomaterials, application of nano crystals, DNA chip, nanobiosensors - DNA sensors, Quantum dots.

References:

- 1. Biotechnology B. D Singh, Kalyan Publishers, New Delhi
- 2. A Text Book of Biotechnology R. C Dubey, S Chand and Company Pub:
- 3. Biotechnology U. Sathyanarayana, Books and Allied Pvt. Ltd. Kolkata.
- 4. Presscott/Harley/Klein's Microbiology Joanne Willey, Linda Sherwood and ChrisWoolverton.
- 5. Cell and Molecular Biology. 8th Edition. EDP De Robertis and EMF De Robertis, Lippincott Williams and Wilkins Publication
- 6. Biotechnology and Ethics: A blueprint for the future, Daniel Callahan President, Hastings Center, Center for Biotechnology, North Western University.
- 7. Biotechnology: Issues, Ethics and Regulation, Tina M. Prow, Communication Specialist, Office of Agricultural Communication and Education
- 8. Biotechnology and Ethics: A blueprint for the future, Daniel Callahan President, Hastings Center, Center for Biotechnology, North Western University

9. Nanobiotechnology: Concepts, Applications and Perspectives - C M Neimeyer and C. A.

Mairkin, Wiley, US.

10. Biomaterial Science. An introduction to materials. - Ratner BD, Hoffman AS, Schoen FJ and

Lemons JE. Elseviar, 2004.

11. Nanotechnology in Catalysis. Volume 3, - David J. Lockwood. Springer science, 2007

12. Introduction to Nanotechnology - John Wileg and Sons, 2008.

Core 3- BT1CRP01 PRACTICAL-BASIC BIOLOGY AND CHEMISTRY

Total hours of instruction: 36 Hours/ week: 2 Credit: 3

1. Cross section of Anther

2. Pollen tube germination

3. Demonstration of various developmental stages of chick embryo

4. Method of expressing concentration of solutions- calculations based on Normality and Molarity

5. Standardization of the concentration of acids/alkali based on volumetric titrations

6. Qualitative analysis of the organic compounds

7. Tests for –Hydrocarbons, alcohol, aldehydes, ketones, aniline, amide

References:

1. A practical guide to developmental Biology, - Melissa A. Gibbs, Oxford University Press

2. Practical Chemistry - A. O. Thomas

Complementary course I: BC1CMT01-Elementary Biochemistry

Total hours of instruction: 36 Hours/week: 2 Credit: 2

Objective: To introduce the student basic principle of different types of chemical interactions in

biological systems, an understanding on the basics of membrane biochemistry, importance of

biochemistry of blood and to have a basic understanding of biochemical separation techniques.

Unit-I Physical Aspects of Biochemistry (10 hours)

Structure of water, Interactions in aqueous systems- covalent bond, hydrophobic interactions, Ionic interactions, hydrogen bond and van der Waals interactions. Ionization of water, strong and weak acids and bases and their dissociation, Henderson-Hasselbalch equation with derivation. Concepts of pH and

Buffers. Buffersin biological systems – Phosphate buffer, Bicarbonate Buffer, Hemoglobin buffer.

Ref: Fundamentals of Biochemistry by J. L. Jain, Sunjay Jain and Nitin Jain, (2008)

Publishers: S. Chand & Co Ltd ISBN: 81-219-2453-7 p: 230, 244, 269,

Ref: Lehninger Principles of Biochemistry by Nelson, D. L., Lehninger, A. L., & Cox, M. M.

(2008) 5th Edition, ISBN: 978-0-230-22699-9, Publisher: W. H. Freeman and,

Company, New York p:43-64.

Unit-II - Membrane Biochemistry (8 hours)

Fluid mosaic model of membrane. Types of membrane proteins (peripheral, integral and amphitropic). Solute transport across membranes (passive transport—simple diffusion and facilitated diffusion, active transport- primary and secondary, uniport, symport, antiport). Osmosis. Fundamental study of Donnan equilibrium-application in biological system.

Ref: Biochemistry fifth edition by campbell farrell (2006) Thomson Brooks cole Ltd p: 34-

54

Ref: Biochemistry by J. M. Berg, J. L. Tymoczko, L. Stryer6th edition(2007) W. H. Freeman

and Company, New Yorkp: 510-555

Unit-III - Plant Biochemistry (8 hours)

Basic ideas of photosynthesis- Structure of chloroplast, light reaction, cyclic and noncyclic photophoshorylation, dark reaction, fixation of CO₂ and formation of carbohydrate (brief treatment only) C3 and C4 plants, Biological nitrogen fixation. Distinction between primary and secondary metabolites. Importance of secondary metabolites-Protection of the producer plant from predators and insect. Give examples of the compounds and the plants in which present and their importance.

Ref: Plant Metabolism: H.D. Kumar and H.N. Singh. Affiliated East-West Press Pvt. Ltd.,

New Delhi, Madras, Hyderabad and Bangalore. (1993; 2nd edition)

Ref: Plant Biochemistry: P.M. Dey and J.B. Harborne. (Editors.) Harcourt Asia PTE Ltd.

Academic Press. (Indian Edition, 2000)

Unit-IV- Techniques in Biochemistry (10 hours)

Colorimetry and spectrophotometry Chromatography- Paper, TLC, HPTLC, Gel Filtration, Affinity chromatography Electrophoresis- PAGE, AGE Blotting Techniques- Western, Southern and Northern Blotting Introduction to proteomics-MALDI-TOF MS

Ref: Practical Biochemistry Principles and Techniquesby Keith Wilson and John Walker

5th edition (2005), Cambridge University Press, p: 580-681

Ref: Biophysical Chemistry Principles and Techniques by Upadhyay, Upadhyay,

Nathhimalaya publishing house (2002), p: 175-270, 344-421, 422-478.

Suggested Readings

1. A Text Book of Biochemistry, E.S. West, W.R. Todd, H.S. Mason and J.T. van Bruggen,

Oxford and IBH Publishing Co., New Delhi, 1974

2. Textbook of Medical Biochemistry (third Edition) (Paperback-2001) by S. Ramakrishnan.

Publisher: Orient Longman ISBN: 8125020713 ISBN13: 978812502071 4, 8125020714

3. Introduction to Biophysics by Pranab kumar banarjee, S. chand & company Ltd. 2008

Biochemistry third edition by mathews, van Holde, Ahernpearson education

4. Human Physiology by C C Chatterjee 11thedition 1987

5. Biochemistry by Debajyoti das. Academic publishers. Kolkata.

6. Introduction to Biophysics by Pranab kumar Banarjee (2008) S. Chand & Company Ltd

Complementary course I: MB1CMT01 Fundamentals of Microbiology-1

Total hours of instruction: 36 Hours/week: 2 Credit: 2

Unit I

Microbial world.Diversity of Microbial World.History of microbiology.Beneficial and harmful microbes. Differentiate between prokaryote & Eukaryote. Scope and different fields of Microbiology- Medical, Industrial, Agricultural, Food, Immunology etc., Principles and methods of bacterial classification. Ultrastructure of bacteria-cell wall, cytoplasmic membrane,inclusions, flagella, endospore. Differentiate between archaebacteria and Eubacteria

References

- 1. Prescott/Harley/Klein's Microbiologyby Joanne Willey, Linda Sherwood, and Chris Woolverton
- 2. Microbiology Pelczar, Chan and Krieg.
- 3. General microbiology Vol 2 Powar&Daginawala

Unit II

Microscopy – optical, phase contrast, fluorescent, darkfield, electron (TEM & SEM) - Principle Pathway of Light.

References

- 1. Prescott/Harley/Klein's Microbiologyby Joanne Willey, Linda Sherwood, and Chris Woolverton
- 2. Microbiology Pelczar, Chan and Krieg.
- 3. General microbiology Vol 2 Powar&Daginawala
- 4. Biophysics R.N.Roy

Unit III

Staining – preparation of specimens for staining, simple staining, differential staining & negative staining. Microscopic examination of microorganisms- hanging drop, simple, differential and negative staining

References

- 1. Prescott/Harley/Klein's Microbiologyby Joanne Willey, Linda Sherwood, and Chris Woolverton
- 2. Microbiology Pelczar, Chan and Krieg.
- 3. General microbiology Vol 2 Powar&Daginawala

Complementary course Practical I- Elementary Biochemistry

Total hours of instruction: 36 Hours/week: 2 Credit:1

Objective: To resolve quantitative problems concerning preparation of solutions and buffers and to have an understanding of basic separation techniques.

1. Preparation of solutions:

Percentage solutions

Molar solutions

Normal solutions

Dilution of Stock solutions

- 2. Preparation of buffers using the Henderson Hasselbach equation
- 3. Determination of pH using pH meter (Demonstration)
- 4. Biochemical separation Techniques
- a. Chromatographic techniques (Any one to be performed)

Separation of amino acids and simple sugars by Paper chromatography

(Descending or ascending)

Separation of amino acids and lipids by Thin Layer chromatography

Separation of Plant pigments by Column/ Thin layer chromatography

b. Electrophoretic techniques (Demonstration)

Analysis of proteins and nucleic acids (PAGE, AGE)

5. Colorimetry and Spectrophotometry techniques

Verification of Beer Lambert's law

References

- 1. Hawk's Physiological Chemistry, Bernard L. Oser (ed) TATA McGRAW Hill Publishing Company LTD, New Delhi p 10- 15.
- 2. Experimental Biochemistry: A Student Companion, Beedu Sasidhar Rao & Vijay

Deshpande, I.K International Pvt. LTD, New Delhi, ISBN 81-88237-41-8, p 13-17, p 39-43.

3. Introductory Practical biochemistry, S. K. Sawhney & Randhir Singh (eds) Narosa

Publishing House, New Delhi, ISBN 81-7319-302-9, p 1- 15, 195-303

4. Standard Methods of Biochemical Analysis, S. K. Thimmaiah (ed), Kalyani Publishers, Ludhiana ISBN 81-7663-067-5, p 12 – 18

Complementary course 3- MB2CMP03 Microbiology Practical-I

Total hours of instruction: 72 Hours/week: 2 Credit:2

(36 in semester I and 36 in Semester II)

Study the parts and usage of a compound microscope

Study the parts and working and uses of

Autoclaves

Hot air oven

Membrane Filter

Safety Cabinet

Anaerobic Jar

Incubator

Preparation of culture Media (NB, NA, MA) and dispensing media in test tubes, bottles, petridishes.

Preparation and examination of Hanging drop mount for studying the motility of bacteria.

Preparation of slide smears for staining.

Staining techniques

- Simple staining
- Gram Staining
- Negative Staining.


Cultivation of Bacteria on nutrient Agar for obtaining isolated colonies. Study of cultural colony characters- Size, shape, colour etc.

Viable Count of bacteria by pour plate/ spread plate method.

Demonstration of antibacterial activity by disc diffusion method

References:

- 1. Microbiology Concepts and Application Pelzer Jr. Chang Kreig Mac Graw Hill Inc
- 2. Microbiology Prescott, Harley and Klein Wim.C.Brown Publishers.
- 3. Practical Microbiology R.C Dubey, D.K Maheshwari, S Chand and Company, New Delhi.
- 4. Microbiology Laboratory Manual Cappuccino, Sherman, Pearson Education.



Core 4 – BT2CRT03CELL BIOLOGY

Total hours of instruction: 72 Hours/ week: 4 Credit: 4

Module I: 8Hrs.

History and development of cell biology. Universal features of cell. Chemical components of cell.Celltheory.General organization of eukaryotic and prokaryotic cell.Evolution of eukaryotic cell.Plant cell and animal cell.

Module II: 15Hrs

Cell Membrane -. Chemical composition, ultra structure - fluid mosaic model, functions - Membrane transport - active, passive, facilitated - symport, antiport. Cell-cell interaction - selectins, integrins, cadherins, cell junction - tight junction, gap junction.

Module III:12Hrs.

Nucleus-structure and function, nuclear membrane, nucleolus, chromatin-euchromatin, heterochromatin, chromosomes - structure of a typical metaphase chromosome - centromere, telomere, chromomere, satellite DNA, nucleosome organization -histones, linker DNA, giant chromosomes, chromosome banding.

Module IV 22Hrs

Structure and functions of cell organelles - ER, Golgi complex, Ribosomes, Mitochondria, Chloroplast, Lysosome, Peroxisome. Cytoskeleton - Microtubules, Microtubular organelles, Microfilaments, Intermediate filaments.

Module V: 15Hrs.

Cell cycle - stages, Mitosis, Mieosis, Regulation of cell cycle - MPF, cyclins.Cell death - Necrosis and apoptosis. Cancer cells - characteristics of cancer cells, Cell Signaling - cyclic AMP, G protein, RTK receptors - convergence, divergence and cross talk.

References

- 1. Principles of Genetics, Snustad, Simmons and Jenkins, John Wiley And Sons Inc
- 2. Genetics, Robert Weaver and Philip Hendricks, WH.C. Brown Publishers, Iowa
- 3. Fundamentals of Genetics, B D Singh, Kalyani Publishers
- 4. Introduction to Genetic Analysis, Griffiths, Wessler, Lewontin, Gelbart, Suzuki and Miller, Freeman's and Co, New York
- 5. Principles of Genetics: A.G.Gardner, John Wiley and sons.
- 6. Cell and Molecular Biology by Gerald Karp, Academic Press
- 7. World of the Cell, Becker, Reece, Poenie, The Benjamin/Cumming's Pub.
- 8. Cell Biology, Lodish et al, W H Freeman and Co., New York.
- 9. Cell Biology, Thomas D Pollard and W.C.Earnshaw, Saunder's Publishers

Core 5- BT2CRT04ELEMENTARY CHEMISTRY FOR BIOLOGY

Total hours of instruction: 72 Hours/ week: 4 Credit: 4

Module I: 12 Hrs

Bohr atom model, Limitations, De broglie Equation, Heisenberg uncertainty principle, Schodinger equation, Atomic orbitals. Quantum numbers and significance. Lattice energy of ionic compounds, applications

Module II: 15 Hrs

VSEPR theory, Hybridization involving s, p, d orbitals – sp, sp2, sp3, dsp2, sp3d, sp3d2. Molecular orbital theory, Hydrogen bonding in H₂O, structure of water molecule, intermolecular forces, ion-dipole, dipole-dipole, dipole-induced dipole, induced dipole-induced dipole interactions.

Module III: 20 Hrs

Mole concept, Determination of molecular weight by gram molecular volume relationship, problems based on mole concept, Solutions, colligative properties, Methods of expressing concentrations, strength, Normality, Molarity and Molality, ppm. Standardization of solutions, pH, buffer systems, dissociation constant, pK value, Preparation of standard solution of acids and bases, problems related to acid base titrations, volumetric experiments - acidimetry, alkalimetry, permanganometry, dichrometry, iodometry.

Module IV: 15Hrs

Rates of reactions - various factors influencing rate of reactions - Order and molecularity - zero, first, second and third order reactions. Derivation of integrated rate equations (single reactant only), fractional life time, its relation to initial concentration of reactants for various orders, units of rate constants. Influence of temperature on reaction rates, Arrhenius equation, calculation of Arrhenius parameters, Collision theory of reaction rate.

Module V: 15 Hrs

Structure of organic compounds - Conformation and configuration, Rotation about carbon-carbon single bond, conformations of ethane. Isomerism, types, Geometrical isomerism, Optical isomerism: explanation with examples.

References:

- 1. University General Chemistry. By C.N. R. Rao. McMillan India Ltd Publication.
- 2. Principles of Physical ChemistryBy B R Puri ,L R Sharma &M S Pathania, ISBN: 978-93-82956-01-3, ISBN: 978-93-82956-01-3ishal Pub. Co
- 3. A Text Book of Physical chemistryBy A.S.Negi&S.C.Anand, New Age International, New Delhi.
- 4. Principles of Physical Chemistry. By Maron and Pruton 4th Ed. Oxford and IBH publication.
- 5. Organic chemistry- A Bhal and B S Bhal, S Chand Pub.
- 6. Modern Inorganic Chemistry, R. D Madan, S. Chand and company, 13Th edition, 2005.
- 7. Concise Inorganic Chemistry5 th Ed., J.D. Lee, Blackwell Science Ltd

Core 6- BT2CRT05 EVOLUTIONARY BIOLOGY AND DEVELOPMENTAL BIOLOGY Total hours of instruction: 36 Hours/ week: 2Credit: 2

Module I: 8Hrs.

History, theories on evolution, prebiotic environment and molecular evolution, origin of life, Miller - Urey experiment, Darwinian theory of evolution and its postulates.

References:

Module II: 6 Hrs.

Selection, speciation- allopatric and sympatric, adaptive radiation, role of mutation, modern theories of evolution, micro and macroevolution, Relationship among organisms and evidences of evolution.

Module III: 6 Hrs

Human evolution: Unique features of humans. Rama pithecus, Australopithecus afarensis, Homo erectus, Homosapiens (Neanderthals), Homo sapiens sapiens.

Module IV: 10Hrs

Plant development: Structure of flower, stages of flower development, androecium, gynoecium, micro and megasporogenesis, stages of seed germination, structure of monocot and dicot embryos, seed dormancy, polyembryoni.

Module V: 6Hrs.

Embryo development in animals; spermatogenesis, fertilization, Cleavage, morula, blastula, formation of germ layers, formation of gastrula, fatemap, parthenogenesis.

References:

- Microbial Ecology.Fundamentals and Applications. Atlas and Bartha, Pearson Education ,
 Benjamin Cummingspublishingcompany.Inc.New Jersy
- 2. Essential Environmental Studies S. P. Misra, S. N. Pande, Ane Books Pvt.Ltd.
- 3. Ecology and environment Sharma P.D, Rastogi publications.
- 4. Organic Evolution N.Arumugam , ISBN 9788189941178 , Saras publication
- 5. A manual of Developmental biology VijayakumarNair.K and Jeorge .P.V, Acadamia Publication, Javahar Nagar, TVM- 41
- 6. Developmental Biology- Muller, Springer Pub., Netherlands
- 7. Chordate embryolology, P.S. Varma and V.K.Agarval, S Chand and Co.& Ltd

Core 7- BT2CRP02 PRACTICAL- CELL BIOLOGY

Total hours of instruction: 36 Hours/ week: 2 Credit: 2

- 1. Examination of different kinds of cells Prokaryotic and eukaryotic cell
- 2. Blood grouping
- 3. Cell counting methods:
 - a) Haemocytometer: WBC, RBC
 - b) Differential counting using Leishman's stain
- 4. Micrometry:
 - a) Calibration using ocular micrometer
 - b) Finding out average cell size
- 5. Squash Preparation

- a) Study of mitotic stages
- b) Measurement of Chromosome length.
- 7. Staining of mitochondria.

References:

- Laboratory investigation in cell and molecular biology. AllynBregman, 1996. John Wiley & Sons.
- 2. Microbiology Laboratory Manual Cappuccino, Sherman, Pearson Education
- 3. A Text book of Practical Physiology CLGhai, Jaypee Brothers Publishers (P) LTD New Delhi.
- 4. Medical Laboratory Technology. Procedure Manual for Routine Diagnostic Tests Volume I, Kanai L Mukherjee; Tata McGraw Hill publishing Company. Ltd New Delhi

Complementary course II: BC2CMT02-Biomolecules

Total hours of instruction: 36 Hours/week: 2 Credit:2

Objective: To describe structural characteristics of simple organic biomolecules andtheir biologically important derivatives indicating the constituent units, linkage between them etc.

Unit I: Carbohydrates (10 hours)

Isomerism of carbohydrates, D and L forms of glyceraldehyde, epimers, mutarotation and its explanation by ring structures, anomers, Structure (linear and cyclic) of glucose, galactose, mannose and fructose. Reducing action of sugars, Structure ((Haworth perspective formula) of disaccharides - maltose, sucrose, lactose) (elucidation of the structures of mono-, di-, and polysaccharides is not included). Structure and important properties of the following Homopolysaccharides – Starch, glycogen, cellulose and chitin. Heteropolysaccharides-hyaluronic acid, heparin.

Ref: Fundamentals of Biochemistry by J. L. Jain, Sunjay Jain and Nitin Jain, (2008)

Publishers: S. Chand &Co Ltd ISBN: 81-219-2453-7 p:73

Ref: Lehninger Principles of Biochemistry by Nelson, D. L., Lehninger, A. L., & Cox, M. M.

(2008) 5th Edition, ISBN: 978-0-230-22699-9, Publisher: W. H. Freeman and,

Company, New York p: 239-255

Unit II: Lipids (6 hours)

Basic ideas about classification and physiological functions of lipids, Fatty acids – classification, structure of the following fatty acids – stearic acid, oleic acid, linoleic acid. Structure of triacylglycerol. Structure of: phosphatidic acid, lecithin, cephalin, and phosphatidyl serine. Functions of Sphingolipids. Chemical structure and functions of cholesterol and ergosterol. Definition of saponification number, acid number and iodine number of fats.

Ref: Lehninger Principles of Biochemistry by Nelson, D. L., Lehninger, A. L., & Cox, M. M.

(2008) 5th Edition, ISBN: 978-0-230-22699-9, Publisher: W. H. Freeman and Company,

New Yorkp: 345-356

Ref: Fundamentals of Biochemistry by J. L. Jain, Sunjay Jain and Nitin Jain (2008)

Publishers: S. Chand &Co Ltd ISBN: 81-219-2453-7 p: 230

Unit III: Aminoacids and Protein (10 hours)

Name (with one letter and three letter code) and structures of the 20 standard aminoacids occurring in proteins, Representation of amino acid in the zwitter ionic form. Classification and function of Proteins. Elementary study of primary, secondary, tertiary and quaternary structure of proteins. Denaturation of proteins. Specialised proteins – structure and functions of Collagen

Ref: Lehninger Principles of Biochemistry by Nelson, D. L., Lehninger, A. L., & Cox, M. M. (2008) 5thEdition, ISBN: 978-0-230-22699-9, Publisher: W. H. Freeman and Company, New York. p: 75-90, 127-129

Ref: Fundamentals of Biochemistry by J. L. Jain, Sunjay Jain and Nitin Jain (2008)

Publishers: S. Chand &Co Ltd ISBN: 81-219-2453-7 p:132

Unit IV: Nucleic acids (10 hours)

Chemical nature of nucleic acids- Structure of purines and pyrimidines, deoxyribose, ribose, nucleosides, nucleotides. Formation of phosphodiester linkages, Watson-Crick model of DNA-Chargaff rule, Different forms of DNA-A, B and Z DNA. Denaturation of nucleic acids hyperchromiceffect, *T*m-values and their significance, Structure and function of mRNA, rRNA and tRNA.

Ref: Lehninger Principles of Biochemistry by Nelson, D. L., Lehninger, A. L., & Cox, M. M. (2008) 5thEdition, ISBN: 978-0-230-22699-9, Publisher: W. H. Freemanand Company, New York. p: 273-300

Ref: Fundamentals of Biochemistry by J. L. Jain, Sunjay Jain and Nitin Jain (2008)

Publishers: S. Chand &Co Ltd ISBN: 81-219-2453-7 p:280

Suggested Readings

- 1. A Text Book of Biochemistry by E.S. West, W.R. Todd, H.S. Mason and J.T. van Bruggen, Oxford and IBH Publishing Co., New Delhi, 1974
- 2. Biochemistry by Donald Voet, Judith G. Voet Publisher: John Wiley &Sons Inc(2004) ISBN: 047119350X ISBN-13: 9780471193500, 978-0471193500
- 3. Principles Of Biochemistry by Geoffrey L Zubay, William W Parson, Dennis E Vance Publisher: Mcgraw-hill Book Company Koga(1995) ISBN:0697142752 ISBN-13: 9780697142757, 978-0697142757
- 4. Principles Of Biochemistry, 4/e by Robert Horton H, Laurence A Moran, Gray ScrimgeourK Publisher: Pearsarson(2006) ISBN: 0131977369, ISBN13:978013197736 5,

978-0131977365

- 5. Biochemistry (6thEdition) by JeremyM.berg John L.tymoczko Lubert Stryer Publisher:B.i.publicationsPvt.Ltd (2007) ISBN:071676766X ISBN13: 978071676 7664.9787167664
- Biochemistry by Rastogi Publisher: McgrawHill (2008) ISBN:0070527954 ISBN13: 978 0070527959, 978-0070527959
- 7. Textbook of Biochemistry for medical studentsby Vasudevan, D. M., Sreekumari, S., &Vaidyanathan, K. (2010). Jaypee Brothers Publishers. p: 76

Complementary course 2: MB2CMT02 Fundamentals of Microbiology-II

Total hours of instruction: 36 Hours/week: 2 Credit: 2

Unit I

Bacterial Nutritional requirements Sources, Culture Media, Culture Methods, Anaerobic culture methods, Isolation of Pure Culture. Sterilisation and disinfection-Physical and chemical methods. Principles and Application. Antibiotics mode of action of - Lactum antibiotics, antibiotics act on protein synthesis & DNA replication - Antibiotic Sensitivity Test - Disc Diffusion.

References

- 1. Microbiology Pelczar, Chan and Krieg
- 2. Prescott/Harley/Klein's Microbiologyby Joanne Willey, Linda Sherwood, and Chris Woolverton
- 3. General microbiology Vol. 2 Powar&Daginawala
- 4. Ananthanarayan and Paniker's Textbook of Microbiology R. Ananthanarayan,
- 5. C.K. JayaramPanikar

Unit II

Factors affecting growth of bacteria. Growth curve. Nutritional Types of Bacteria – Classification.-Autotrophs, Heterotrophs, chemotrophs, lithotrophs and organotrophs Microbial metabolism- Glycolysis, AlchoholicFermantation, TCA Cycle, Glyoxalate cycle, Pentose phosphate pathway.

References

- 1. Microbiology Pelczar, Chan and Krieg
- 2. Prescott/Harley/Klein's Microbiologyby Joanne Willey, Linda Sherwood, and Chris Woolverton
- 3. General microbiology Vol 1 & 2 Powar&Daginawala

Unit III

Bacterial genetics - Genetic exchange- transformation, transduction and conjugation. Extra chromosomal genetic material-Plasmid. Genetic mechanisms of drug resistance in bacteria based on plasmid.

References

- 1. Microbiology Pelczar, Chan and Krieg
- 2. Prescott/Harley/Klein's Microbiologyby Joanne Willey, Linda Sherwood, and Chris Woolverton
- 3. General microbiology Vol. 2 Powar&Daginawala
- 4. Microbial Genetics Stanley R. Maloy, Freifelder and Cronan
- 5. Molecular Genetics of Bacteria Snyder and CharminessologyM.J.Pelczar,Jr. ECSChan and N.R.Krieg Tata McGraw-Hill

Complementary course Practical II- BC2CMP01- Biomolecules

Total hours of instruction: 36 Hours/week: 2 Credit:1

Objective: To provide the students an opportunity to develop their qualitative skills and to have a sound knowledge on basic protocols for identification of biomolecules.

- **1.** Qualitative analysis of a given unknown sample (Carbohydrates/proteins/amino acids/lipids/NPN substance)
- i. Reactions of Carbohydrates, Amino acids, Proteins, Lipids and NPN substance
- a. Carbohydrates: (Glucose, fructose, Maltose, Lactose, Sucrose, Starch, Dextrin maybe given for analysis).

Molisch test, Iodine test, Test for reducing sugars (Fehling's test, Benedict's test, Barfoed's test), Seliwanoff's test, Bial's test, Mucic acid test, Acid hydrolysis of Sucrose, Osazone test

b. Amino acids: (tyrosine, tryptophan, cysteine, cystine, methionine, arginine, proline, histidine may be given for analysis)

Ninhydrin test, Xanthoproteic test, Istatin test, Pauly'sdiazo test, sakaguchi test, Ehrlich's test, Sodium nitroprusside test, Millon's test, Sullivan's test

c. Proteins: (Casein, Albumin, Gelatin, peptone may be given for analysis).

Biuret test, Ammonium sulfate precipitation test, Sulphosalicylic acid test, Heat coagulation test, test for inorganic phosphate

d. Lipids: Fats (tristearin), Fatty acids (palmitic acid, stearic acid, oleic acid), Glycerol, Steroids, and cholesterol

Solubility in Organic solvents, saponification test, Acrolein test, Test for unsaturation: with bromine water or dilute potassium permanganate or Hubl's iodine test, Salkowski test, Zak's test


e. Non Protein nitrogenous compounds: (Urea, Uric acid, Creatinine) Urease test, Phosphotungstic acid test and Jaffe's test

ii. Identification of Monosaccharide, Disaccharide, Polysaccharide following a systematic

- scheme of analysis (Single component from among the above mentioned carbohydrates to be given).
- iii. Identification of amino acids and proteins following a systematic scheme for analysis (single components only need be given
- iv. Identification of lipids following a systematic scheme for analysis (single components only need be given)
- v. Identification of NPN following a systematic scheme for analysis (single components only need be given)

References

- 1. Hawk's Physiological Chemistry, Bernard L. Oser (ed) TATA McGRAW Hill Publishing Company LTD, New Delhi p 10- 15. , p 60 127, 1317- 1334
- 2. Experimental Biochemistry: A Student Companion, Beedu Sasidhar Rao & Vijay Deshpande, I.K International Pvt. LTD, New Delhi, ISBN 81-88237-41-8, p 13- 17, p 49-72
- 3. Introductory Practical biochemistry, S. K. Sawhney & Randhir Singh (eds) Narosa Publishing House, New Delhi, ISBN 81-7319-302-9 p 15- 23, 33- 35, 50 -57.
- 4. Practical Biochemistry, R.C. Gupta & S. Bhargava (eds) CBS Publishers and Distributors, New Delhi, ISBN 81-239-0124-0 p 9-27



Core 8 - BT3CRT06 IMMUNOLOGY

Total hours of instruction: 90, Hours/ week: 5 Credit: 4

Module I: 20Hrs

Introduction to immunology. Types of immunity: nonspecific- physiological and cellular barriers, acquired immunity- characteristics, Antigen, Haptens and Adjuvants, Antibody. Structure and types of immunoglobulins, distribution and function.

Module II: 25Hrs

Organs of immune system - primary and secondary. Cells of immune system. Immune response. Humoral and cell mediated immunity. MHC structure and function. Autoimmunity and hypersensitivity.

ModuleIII15Hrs

Antigen- antibody interactions: Affinity, avidity, cross reactivity, Precipitation reaction: radial immune diffusion, Ouchterlonydouble diffusion. Agglutination reaction, agglutination titer, Incomplete agglutinins, complement fixation, ELISA, Immunocytochemistry.

Module IV: 15Hrs

Transplant immunity.Immunology of malignancy.Immunohaematology.Blood groups and blood grouping.A, B, Rh antigens and antibodies, Rh typing. Bombay group,

Module V: 15Hrs

Immunization: Passive and active .Vaccines, types and applications. DNA vaccines, Polyclonal antibodies and monoclonal antibodies.

References:

- 1. Essential Immunology Ivan M. Roitt and Peter J delves, Blackwell Publishing
- 2. Immunology Thomas J. Kindt, Barbara A. Osborne, Richard A. Goldsby, and Janis Kuby, W H Freeman and Co.
- 3. Immunobiology Charles A. JanewayJr., Paul Travers, Mark Walport and Mark J. Shlomchik, Garland Publishing.
- 4. Essential Clinical Immunology Helen Chappel and ManselHaeney, ELBS/Blackwell Scientific Publications
- 5. Introduction to Immunology John W, Kimball Maxwell, Mac Millan International Edition.
- 6. Text book of Microbiology R. Ananthanarayanan and C K JayaramPanicker. Orient Longman.

Core 9- BT3CRT07 GENETICS

Total hours of instruction: 90, Hours/ week: 5Credit: 4

Module I: 20hrs

The birth of genetics, symbols and terminology, Mendel's experiments, Principle of segregation, Monohybrid cross, Principle of independent assortment, Dihybrid ratio, Dominance, Recessiveness, Codominance, Semidominance, lethal, multiple alleles, ABO blood typing, gene interactions - epistasis, pleiotropy, polygenic inheritance. Testcross, Back cross.

Module II: 15hrs

Linkage, crossing over, sex determination - autosomes and sex chromosomes, chromosomal basis of sex determination (XX-XY, XX-XO, ZZ-ZW types) mechanism of sex linked inheritance, sex influenced, sex limited gene expression, dosage compensation

Module III 15 hrs

Extrachromosomal inheritance - mitochondria and chloroplast, Types of Mutation - Mutagens, Variation in chromosome number - euploidy, aneuploidy, polyploidy, addition, deletion, transition, transversion, nonsense, missence mutation. Significance of mutation in evolution.

Module IV: 25 Hrs

Human genetics - Karyotype study & Pedigree analysis, Chromosomal anomalies and human disorders - autosomal anomalies - Down's syndrome and Edwards syndrome, Sex chromosome anomalies - Klinefelters syndrome, Turners syndrome, Genetic disorders - Sickle cell anaemia and phenyl ketonuria, Genetics of cancer.

.

Module V: 15hrs

Population genetics - genetic variation, allele frequencies, random mating, Hardy Weinberg equilibrium, assertive mating, genetic equilibrium

References:

- 1. Principles of genetics E J Gardner John Wiley India Publication
- 2. Genetics –M W Strick Berger, macmillan,
- 3. Fundamentals of Genetics Peter. J. Russel, Harper Collins Pub.
- 4. Genetics, Principles and analysis- Daniel L. Hartin and Elizabath W. John , Jones and Bartlett Pub. US.
- 5. Human Genetics, 2 nd& 3 rdEdn. S. D. Gangane. Elsevier/ Paras publications.
- 6. Essentials of Human Genetics, 4 thEdn. S. M. Bhatnagar, M. L. Kothari and L. A. Mehta.

7. Text book of genetics, - Veer BalaRastogi, KNRN Pub

- 8. Cell Biology, Genetics, Molecular Biology, Evolution and Ecology, P. S. Verma, V.K. Agarwal., S Chand pub
- 9. Genetics- P. S. Verma, S Chand pub

CORE10 BT3CRT08 BIOSTATISTICS AND COMPUTER APPLICATION

Total hours of instruction: 36Hours/ week: 2Credit: 4

Module I: 8 Hrs

Nature, application and limitation of statistics in life science. Statistical population, Qualitative and quantitative data, Data collection: Primary and seconadary. Sampling , Classification,. Measures of asymmetry. Correlation and regression.

Module II 5 Hrs

Tabulation and representation of data.diagramatic and graphical representation, Analysis of data, Measures of central tendency.Measures of dispersion.

Module III 8 hrs

Probability theory and distribution.Binomial, Poison and Normal.Testing of hypothesis, t-test, Chisquare test, F-test.Non parametric tests.Analysis of variance -ANOVA.Concept of ANOVA, Basic principles, ANOVA technique.

Module IV: 8Hrs

Introduction to Computers.Low level and high level languages.Binary number system.Flow chart and programming techniques.Introduction to data structures and database concepts.Introduction to Internet and its applications.

Module V: 7Hrs

Introduction to MS office software, Word processing, spread sheet and software. Computer oriented statistical techniques. Frequency table of single discrete variable Bubble sort, Computation of mean variance and Standard deviation.

References:

- 1. Introduction to Biostatistics Sokal&Rohif(1973) Toppan Co Japan
- 2. Fundamentals of biostatistics. VeerbalaRastogi. (2008) Ane books
- 3. Norman, T.J. Bailey (2007) Statistical methods in biology, 3rd edition. Cambridge university press
- 4. The programmer's Book of Rules. Ladin BRC and Ledin V. Lifetime learning Publishers
- 5. Computer programming. Rajaraman V. Prentice hall India Publication
- 6. Research Methodology Methods and techniques. C.R Kothari, New age international.
- 7. Biostatistics, Arora PN and PK Malhotra, Himalaya Publishing House.
- 8. Biostatistics, Computer application and Bioinformatics.V. Kumaresan, N. Arumugam, A. Gopi, A. Meena, R. Sundaralingam, ISBN 9789382459910
- 9. Introduction to Computers- peter Norton, Tata mac Graw Hill Pub.

Core11 BT4CRP03- Practical- Immunology

- 1. Slide agglutination test
- 2. Bacterial agglutination test
- 3. Haemagglutination test
- 4. Precipitation in tube-Capillary test
- 5. Precipitation in gel-Immunodiffution (Demonstration only)
- 6. Immunoelectrophoresis (Demonstration only)
- 7. Blood grouping by slide agglutination method

Reference

- 1. Introduction to Immunology John W, Kimball Maxwell, Mac Millan International Edition.
- 2. Text book of Microbiology R. Ananthanarayanan and C K JayaramPanicker. Orient Longman.

Complementary course III: BC3CMT03-Enzymology and Metabolism

Total hours of instruction: 54 Hours/week: 3 Credit: 3

Objective: To introduce the student basics of enzyme catalysis and explain the majorpathways of carbohydrate, protein and lipid metabolism.

Unit I -Enzymology (16 hours)

Classification of enzymes- six major classes of enzymes with one example each. Cofactors and coenzymes. Elementary study of the factors affecting velocity of enzyme catalysed reactions- effect of substrate concentration, enzyme concentration, temperature and pH. Michaelis-Menten equation(without derivation). Km and its significance. The Lineweaver- Burk plot. Enzyme specificity-an example each for group specificity, optical specificity, geometrical specificity and cofactor specificity of enzymes.

Ref: Biochemistry by U. Satyanarayana and U. Chakrapani. Fourth Edition, co-published by Elsevier Books and Allied (P) Ltd, ISBN: 978-81-312-3601-7, p:86-101

Ref: Lehninger Principles of Biochemistry by Nelson, D. L., Lehninger, A. L., & Cox, M.M. (2008) 5thEdition, ISBN: 978-0-230-22699-9, Publisher: W. H. Freeman andCompany, New York, p:184-220.

Unit –II Carbohydrate metabolism (16 hours)

Glycolysis (with structure). Fates of pyruvate, lactic acid fermentation, alcohol fermentation. Pyruvate dehydrogenase reaction, Citric acid cycle (with structure), substrate level phosphorylation, electron transport chain and oxidative phosphorylation. Glycogen metabolism-glycogenesis and glycogenolysis.

Ref: Biochemistryby U. Satyanarayana and U. Chakrapani.Fourth Edition, co-published by Elsevier and Books and Allied (P) Ltd, ISBN: 978-81-312-3601-7,p:225-265.

Ref: Lehninger Principles of BiochemistrybyNelson, D. L., Lehninger, A. L., & Cox, M. M. (2008)5thEdition, ISBN: 978-0-230-22699-9, Publisher: W. H. Freeman and Company, New York, p:528-707.

Unit-III Protein metabolism (12 hours)

General aspects of aminoacid metabolism-Decarboxylation, deamination and transamination of aminoacids (without molecular mechanism). Urea cycle (with structure). Glucogenic and Ketogenic amino acids with examples.

Ref: Biochemistry by U. Satyanarayana and U. Chakrapani. Fourth Edition, co-published by Elsevier and Books and Allied (P) Ltd, ISBN: 978-81-312-3601-7, p:144-375.

Ref: Lehninger Principles of BiochemistrybyNelson, D. L., Lehninger, A. L., & Cox, M. M. (2008), 5thEdition, ISBN: 978-0-230-22699-9, Publisher: W. H. Freeman and Company, New York, p: 677-878

Unit IV- Lipid metabolism (10 hours)

Fatty acid biosynthesis (with structure), Oxidation of fatty acids-Fatty acid activation, carnitine shuttle,

- oxidation (with structure) of fatty acids-explain using palmitic acid and ATP yield . Ketone bodies. Outline study of cholesterol biosynthesis (without structure).

Ref: Biochemistry by U. Satyanarayana and U. Chakrapani. Fourth Edition, co-published by Elsevier and Books and Allied (P) Ltd, ISBN: 978-81-312-3601-7, p: 287-309.

Ref: Lehninger Principles of Biochemistry byNelson, D. L., Lehninger, A. L., & Cox, M. M. (2008), 5thEdition, ISBN: 978-0-230-22699-9, Publisher: W. H. Freeman and Company, New York, p:650-831

Suggested Readings

- 1. A Text Book of Biochemistryby E.S. West, W.R. Todd, H.S. Mason and J.T. van Bruggen, Oxford and IBH Publishing Co., New Delhi, 1974
- 2. Harper's Biochemistry by Robert K. Murray, Daryl K. Granner, Peter A. Mayes and Victor W. Rodwell, Publisher: Appleton & Lange; 25th Revised edition edition (1 July 1999), ISBN-10: 0838536840, ISBN-13: 978-0838536841
- 3. Biochemistry Seventh Edition by Jeremy M. Berg, John L. Tymoczko and Lubert Stryer, Publisher: W. H. Freeman; Seventh Edition edition (December 24, 2010), ISBN-10: 1429229365, ISBN-13: 978-1429229364
- 4. Biochemistry by Donald Voet, Judith G. Voet, Publisher: John Wiley & Sons (2011), Fourth Edition, ISBN-10: 0071737073, ISBN-13: 978-0071737074
- 5. Fundamentals of Biochemistry by J. L. Jain, Sunjay Jain, Nithin Jain (2008), Publishers: S. Chand & Co Ltd ISBN: 81-219-2453-7

Complementary course 4: MB3CMT04 Applied Microbiology

Total hours of instruction: 36 Hours/week: 2 Credit:2

Unit I

Food as substrate for microorganisms. Principles of food preservation-High temperature, Low temperature, drying, chemical preservation- Production of edible mushrooms-Pleurotus, Agaricus, Volvariella, milk products-Butter, Cheese. Oriental fermented Food products-Miso, tempeh. Single cell protein, Probiotics. Microbiological examination of milk. Spoilage –milk, meat

References

- 1. Principles of Fermentation Technologyby Peter F. Stanbury, Stephen J. Hall, and Allan Whitaker
- 2. Manual of Industrial Microbiology and Biotechnologyby Ronald M. Atlas
- 3. Prescott and Dunn's Industrial Microbiologyby Gerald Reed
- 4. Industrial Microbiology by Samuel C. Prescot
- 5. Food Microbiology Frazier

Unit II

Soil microbiology- Microorganisms & interactions. Biogeochemical cycles- Nitrogen and Phosphorous. Biofertilizers-Rhizobium, Biodegradation of pesticides, Biopesticides, biogas production.

References

- 1. Agricultural Microbiology Bagraja & Rangaswami
- 2. Soil Microorganisms & Plant Growth N.S. Subba Rao
- 3. Micrbial Echology Atlas &Bartha
- 4. Environmental aspects of Microbiology Joseph C. Daniel
- 5. Bioremediation Baker & Herson

Unit III

Microbial assessment of water quality, water purification. Aeromicrobiology – definition, Microbilogical assessment of air quality. A brief account of microbial production of useful products-antibiotics, alcohol, organic acids and enzymes

References

- 1. Microbialechology Atlas & Bartha
- 2. Environmental aspects of Microbiology Joseph C. Daniel
- 3. Microbiology Pelczar, Chan and Krieg.

Complementary course Practical - Enzymology and Metabolism

Total hours of instruction: 36 Hours/week: 2 Credit: 1

Objective:To make the student understand the basic steps involved in extraction anddetermination of enzyme activity.

1. Extraction of enzymes: (Minimum of 2 experiments to be done)

Acid phosphatase from Fresh Potato (Solanumtuberosum)

- amylase from Sweet potato (Ipomoea batatas)

Urease from Jack bean (Canavaliaensiformis)

2. Enzyme Assay: (Minimum of 2 experiments to be done, enzymes extracted from above experiment can be used)

Acid phosphatase

- amylase

Urease from Jack bean

References

Experimental Biochemistry: A Student Companion, Beedu Sasidhar Rao & Vijay Deshpande

(ed), I.K International Pvt. LTD, New Delhi ISBN 81-88237-41-8, p: 173-187 Introductory Practical biochemistry, S. K. Sawhney & Randhir Singh (eds) Narosa Publishing House, New Delhi, ISBN 81-7319-302-9, p: 110 – 155 Standard Methods of Biochemical Analysis, S. K. Thimmaiah (ed), Kalyani Publishers,

Ludhiana ISBN 81-7663-067-5, p: 49- 181, 184 – 255

Complementary course 6- MB4CMP06 Microbiology Practical-II

Total hours of instruction: 72 Hours/week: 2 Credit:2


(36 in semester III and 36 in Semester IV)

- 1. Isolation & Enumeration of microorganisms from soil sample
- 2. Study of microbial contamination in food products.
- 3. Analysis of milk quality by Methylene blue reductase test
- 4. Study of microorganisms in air exposed plate method.
- 5. Identification of common fungus like *Mucor*, *Rhizopus*, *Penicillium*, *Aspergillus* by Lactophenol cotton blue mount examination.
- 6. Preparation of fungal media
- 7. Cultivation of fungi study of colony characters of yeast and mold.
- 8. Microscopic morphology of yeast and molds.

References:

- 1. Practical Microbiology R.C Dubey, D.K Maheshwari, S Chand and Company, New Delhi.
- 2. Experiments in Microbiology, Plant Pathology and Biotechnology- K R Aneja, New Age International Publishers
- 3. Microbiology Laboratory Manual Cappuccino, Sherman, Pearson Education.
- 4. Bailey and Scott's Diagnostic Microbiology.

.



Core 12: BT4CRT09 MOLECULAR BIOLOGY

Total hours of instruction: 90 Hours/ week: 5 Credit: 4

Module I: 25Hrs

History of significant discoveries in Molecular Biology, Experiments demonstrating DNA as the genetic material, RNA as genetic material, Structure of DNA and RNA, Physico - chemical properties of DNA, Organization of DNA in viral, prokaryotes and eukaryotic chromosome

Module II: 10Hrs

Genes - Concept of gene, Gene structure, split genes, Structure of prokaryotic genes, eukaryotic genes -structure, reading frame and regulatory elements, micro satellites, C-value paradox. Cytoplasmic genome - chloroplast and Mitochondrial DNA.

Module III: 15Hrs

DNA replication - Meselson and Stahl experiment, Replication in prokaryotes and eukaryotes, Structure and function of enzymes involved in DNA replication. DNA repair: Mismatch repair, excision repair.

Module IV 20 Hrs

Transcription in prokaryotes and eukaryotes - initiation, elongation and termination, Transcription products, Types of RNA - mRNA, rRNA, tRNA and sn RNA. Genetic code, properties of genetic code, start codon and termination codon. Wobble Hypothesis. Translation - translation of prokaryotic and eukaryotic mRNA - initiation, elongation and termination.

ModuleV: 20Hrs

Regulation of Gene expression - Regulatory protein, promoters, activators, repressors, operon concept, positive and negative regulation, Molecular details of Lac and Trp operon, Transposable elements - IS elements, composite and non composite transposons, SINES and LINES.

References:

- 1. Introduction to Molecular Biology P. Paolella; Mc. Graw Hill, New York
- 2. Fundamentals of Biochemistry, J.L. Jain, Sanjay Jain, Nitin Jain, S. Chand Publishers
- 3. Genetics. A Molecular approach.2ndEdn. Peter J. Russel.
- 4. Principles of genetics Snustad and E J . Gardner, John Wiley publishers.
- 5. Molecular Biology of the gene Watson, Baker, Ganu, Bell, Levene, Losiek (Pearson Publication)
- 6. Cell and Molecular Biology by Gerald Karp, Academic Press
- 7. World of the Cell, Becker, Reece, Poenie, The Benjamin/Cumming's Pub.
- 8. Cell Biology ,Lodish et al, W H Freeman and Co.,NewYork.
- 9. Cell Biology, Thomas D Pollard and W.C.Earnshaw, Saunder's Publishers

Core13- BT4CRT10 ENZYMOLOGY

Total hours of instruction: 72 Hours/ week: 4 Credit: 4

Module I: 15Hrs

Enzyme nomenclature and classification. Isolation of enzymes. Extraction of soluble and membrane bound enzymes. Purification of enzymes: precipitation, dialysis, chromatography and electrophoresis; criteria for enzyme purity.

Module II: 15Hrs

Structure and properties of enzymes, active site, specificity, specific activity, Multi enzyme complex, Enzyme unit, Mechanism of enzyme action. Coenzymes and their action, Factors affecting enzyme activity.

Module III: 12 Hrs

Kinetics of enzyme substrate reactions, Michaelis - Menton equation, MM plot, Lineweaver - Burk plot.Regulation of enzyme activity-methods.

Module IV: 15Hrs

Inhibition of enzymes, inhibitors, types of inhibition, Mechanism of inhibition -competitive, uncompetitive and noncompetitive and allosteric inhibition. Cooperativity, Ping-Pong mechanism.

Module V:15 Hrs.

Clinical and industrial application of enzymes, immobilization of enzymes, Biosensors, Synthetic enzymes, Ribozymes, Abzymes, Enzymes involved in genetic engineering and biodegradation, Enzyme engineering

References:

- Fundamentals of Enzymology: The Cell and Molecular Biology of Catalytic Proteins by Nicholas C. Price, Lewis Stevens, and Lewis Stevens (2000) Publisher:OxfordUniversityPress, USAISBN:019850229X ISBN-13: 9780198502296, 978-0198502296
- 2. Enzyme Kinetics and Mechanisms by Taylor Publisher:SpringISBN:8184890478 ISBN-13:9788184890471, 978-8184890471
- 3. Biochemistry (2004) by Donald Voet, Judith G. Voet **Publisher:** John Wiley & Sons
- 4. Enzyme Mechanism by P.K. Shivraj Kumar (2007) Publisher:RBSA Publishers ISBN:8176114235 ISBN-13: 9788176114233, 978-8176114233
- 5. Biochemistry 6th Edition (2007) by Jeremy M.berg John L.tymoczkoLubertStryer**Publisher:** B.i.publicationsPvt.Ltd**ISBN:**071676766X **ISBN-13:** 9780716767664, 978-716767
- 6. Principles Of Biochemistry, 4/e (2006) by Robert Horton H, Laurence A Moran, Gray Scrimgeour K **Publisher:** Pearson**ISBN:** 0131977369,
- 7. Enzymes: Biochemistry, Biotechnology, Clinical Chemistry (second Edition) by Trevor Palmer, Philip Bonner (2007) Publisher: Horwood Publishing Limited

Core 14 - BT4CRT11 BIOPHYSICS AND BIOINFORMATICS

Total hours of instruction: 72 Hours/ week: 4Credit: 4

Module I: 25Hrs

Laws of thermodyanamics, Role of water in living organisms, Enthalpy, Entropy, Freeenergy Basic principles and biological significance of Osmosis, diffusion, adsorption, surfacetension, colloids,

radioactivity...

Module II: 10Hrs

Colorimetry and Spectrophotometry, spectroscopy - UV, visible, IR.GM counter, Scintillation counter.

Module III: 15 Hrs

Stabilizing forces in macromolecules, Protein conformation - primary, secondary, tertiary and quaternary structure, folding - chaperones, DNA conformation and Polymorphism.

Module IV: 10Hrs

Introduction to Bioinformatics, Definition, history, important Biological databases and their Sequence format: NCBI, GEN BANK, EMBL, SWISSPROT, PDB, Drug bank.

Module V:12Hrs

Tools for global and local alignment studies, FASTA, BLAST, CLUSTAL, MUSCLE Applications of bioinformatics: phylogenetic analysis, homology modeling, structure prediction.

References:

- 1. Bioinformatics sequence and genome analysis, David W Mount, Cold Spring Harbor Laboratory.
- 2. Biophysics Vasanthapattabhi, N. Gautham. Kluwer Aca. Pub: Narosa Pub. House.
- 3. Text book of Biophysics R.N. Roy, New central Book Agency Pvt. Ltd.
- 4. Biophysical Chemistry Upadhyay.
- 5. Biochemistry Donald Voet and Judith G Voet: John Wiley Sons, Inc.
- 6. Biophysics- R N Roy, New Central Agency
- 7. Algorithms in Bioinformatics Benson, Ane Books

Core-15 BT4CRP04 - PRACTICAL - MOLECULAR BIOLOGY

Total hours of instruction: 36 Hours / Week-4 Credit: 4

- 1. DNA Isolation
- 2. Separation of DNA by Agarose gel electrophoresis (Demonstration only)
- 3. Staining of barr body.
- 4. Problems in mendelian law, linkage, population genetics

- 1. Molecular gene cloning Sambrook and Maniatis, Cold Spring Harbour Laboratory.
- 2. Practical Skills in Biomolecular sciences Rob Reed, Dand Holmes, Janathan Weyers, Allan Janes, Long man England.
- 3. Laboratory investigation in cell and molecular biology. AllynBregman, 1996. John Wiley & Sons

Core-15 BT4CRP04 - PRACTICAL - ENZYMOLOGY

Total hours of instruction: 36 Hours / Week-4Credit: 4

- 1. Estimation of enzyme activity amylase assay
- 2. Estimation of clinically important enzymes SGPT, SGOT
- 3. Factors affecting enzyme activity
 - a. effect of p H on enzyme activity
 - b. effect of temperature on enzyme activity
 - c. effect of metal ion on enzyme activity
 - d. effect of inhibitors on enzyme activity
- 4. Immobilization of enzymes

References:

- 1. Practical Biochemistry David Plummer
- 2. Modern experimental Biochemistry- Rodney Boyer, Pearson education.

Complementary course IV: BC4CMT04- Nutritional and Clinical Biochemistry

Total hours of instruction: 54 Hours/week: 3 Credit: 3

Objective: To explain and schematize the nutritional and biological importance of vitamins and minerals. Explain the clinical significance of organ based function tests and describes the biochemical basis of some important metabolic disorders.

Unit I- Nutritional biochemistry (12 hours)

Concepts of nutrition, Nutritional requirements, Principle foods-Cereals, pulses, vegetables, fruits, nuts, milk, egg, meat, fish. Calorific value of foods, Respiratory quotient, Basal metabolic rate. Biological value of proteins, essential and non-essential amino acids and essential and non-essential fatty acids. Sources, nutritional importance and deficiency disorders of vitamin A, D, E, K, C, B1, B2, pyridoxine, nicotinic acid, B12 and folic acid (structure not required). Biological and nutritional importance of macro and micro mineralscalcium, magnesium, sodium, potassium, iron, copper, selenium and their deficiency disorders.

Ref: Textbook of Biochemistry for Medical Students by Vasudevan, D. M., Sreekumari, S, & Vaidyanathan, K. (2010). Jaypee Brothers Publishers. p: 74,196, 271-281, 300-315, 317, 320,321, 322.

Unit-II Blood (10 hours)

Constituents of Blood, types of blood cells, components of plasma, types of plasma proteins and functions. Mechanism of blood clotting (Extrinsic and Intrinsic pathway). anticoagulants, fibrinolysis. Structure of hemoglobin.-Types of hemoglobin, sickle cell anemia.

Ref: Essentials of Medical physiology by Sembulingum, Prema sembulingum 5th

edition Jaypee (2010) p: 49-150

Ref: Harper"s illustrated Biochemistry by R.K Murrayet al 25th edition (1999) Publisher:

Appleton & Langep: 588-632

Unit III- Clinical biochemistry (18 hours)

Basic concepts of clinical biochemistry. Definition and scope of clinical biochemistry in diagnosis. Sample collection and preservation of blood, plasma, serum and urine. Chemical analysis of blood, urine and CSF. Liver function tests - total protein, albumin, globulin, albumin-globulin ratio. Total and conjugated bilirubin, AST, ALT, ALP, GTT. Thyroid function tests- T3 and T4, TSH. Renal functiontests-Urea, creatinine, urea clearance test and creatinine clearance test (Normal values of the above tests must be included).

Ref: Text book of Medical Biochemistry by M.N. Chatterjee and Rana Shinde, Jaypee Brothers, Medical Publishers Pvt Ltd. New Delhi. p: 168 - 202.

Ref: Text Book of Biochemistry by D M Vasudevan and Sreekumari S. Jaypee Brothers, Medical Publishers Pvt Ltd. New Delhi.p: 517 - 525.

Ref: Clinical Biochemistry Principles and Practices by Praful B Godkar, Bhalani publishing house. Bombay. India. p: 87-93

Syllabus for B.Sc.Biochemistry Programme (Model I) w.e.f. 2017 Admission 74

Unit IV- Biochemical basis of Metabolic disorders (14 hours)

Biochemical basis of Lactose intolerance, Diabetes mellitus, hypoglycaemia, galactosemia, hyperlipidemia, atherosclerosis, ketosis, obesity.

Ref: Clinical Biochemistry Principles and Practices by Praful B Godkar, Bhalani publishing house. Bombay. India. p: 258 – 271, 233 – 251, 92 – 117.

Ref: Text Book of Biochemistry by D M Vasudevan and Sreekumari S. Jaypee Brothers, Medical Publishers Pvt Ltd. New Delhi. p: 428 – 451, 480 – 484, 537 - 549.

Ref: - Text book of Medical Biochemistry by M.N. Chatterjee and Rana Shinde, JaypeeBrothers, Medical Publishers Pvt Ltd. New Delhi. p: 668 - 808.

Suggested Readings

- 1. Lehninger Principles of Biochemistry, Fourth Edition by David L. Nelson Michael M. Cox. Publisher: W. H. Freeman; (2004) ISBN-10: 0716743396 ISBN-13: 978-0716743392
- 2. A Text Book of Biochemistry by E.S. West, W.R. Todd, H.S. Mason and J.T. van Bruggen, Oxford and IBH Publishing Co., New Delhi, 1974
- 3. Biochemistry (2004) by Donald Voet, Judith G. Voet Publisher: John Wiley & Sons Inc ISBN: 047119350X ISBN-13: 9780471193500, 978-0471193500
- 4. Principles Of Biochemistry (1995) by Geoffrey L Zubay, William W Parson, Dennis E

Vance Publisher: Mcgraw-hill Book Company Koga ISBN:0697142752 ISBN-13: 9780697142757, 978-0697142757

- 5. Principles Of Biochemistry, 4/e (2006) by Robert Horton H, Laurence A Moran, Gray ScrimgeourK Publisher: Pearsarson ISBN: 0131977369, ISBN-13:9780131977365, 978-0131977365
- 6. Biochemistry 6th Edition (2007) by Jeremy M.berg John L.TymoczkoL Ubert Stryer Publisher: B.I.publicationsPvt.Ltd ISBN:071676766X ISBN13: 9780716767664, 978-716767664
- 7. Biochemistry (2008) by Rastogi Publisher: McgrawHill ISBN:0070527954 ISBN13: 978 0070527959, 978-0070527959
- 8. Notes on Clinical Biochemistry by John K. Candlish (1992) publisher: World Scientific Publishing Company ISBN: 9810210663 ISBN-13: 9789810210663, 978-9810210663
- 9. Clinical Biochemistry: Metabolic And Clinical Aspects by William J. Marshall, Stephan K. Bangert, Elizabeth S.M. Ed. S.M (ed) Marshall (2008) Publisher: Elsevier Science Health Science Div ISBN: 0443101868 ISBN-13: 9780443101861, 978-0443101861
- 10. Biochemistry by John K. Joseph (2006) Publisher: Campus Books International ISBN: 8180301109 ISBN -13: 9788180301100, 978-8180301100
- 11. Basic Medical Biochemistry: A Clinical Approach by Dawn B PH.D. Marks, Allam D. Marks colleen M. Smith (1996) Publisher; Lippincott Williams & Wilkins; illustrated edition ISBN -10: 068305595X ISBN-13: 978-0683055955

Complementary course5: MB4CMT05 Medical Microbiology

Total hours of instruction: 36 Hours/week: 2 Credit: 2

Unit I

Sources of infection. Methods of transfer of infections. Factors determining pathogenic potentials of microbes. A brief study on bacterial pathogens-*Staphylococcus*, *Streptococcus*, *Corynebacteriumdiphtheria*, *E.coli*, *Salmonellatyphi*, *Shigella*, *Vibrio cholera* and *Mycobacteriumtuberculosis*

References

1. Ananthanarayanan and Paniker Textbook of Microbiology Orient Longman

Unit II

Introduction to virology – unique properties and structure of viruses. A brief study on viral diseases –Small pox, chicken pox, polio, influenza, hepatitis, rabies, influenza and AIDS

- 1. Aanthanarayan and Paniker's Textbook of Microbiology R. Ananthanarayan, C.K. JayaramPanikar
- 2. Prescott/Harley/Klein's Microbiology by Joanne Willey, Linda Sherwood, and Chris Woolverton

3. Microbiology Pelczar, Chan and Krieg

Unit III

Introduction to mycology, General characters of fungi, classification, cultivation, cultural characters, microscopic morphology. Mycotoxins. Abreif study on diseases caused by fungi. Pytiriasis, Dermatophytoses& Candidiasis

References

- 1. Ananthanarayanan and Paniker Textbook of Microbiology Orient Longman
- 2. Microbiology M.J.Pelczar, Jr. ECSChan and N.R.Krieg Tata McGraw-Hil

Complementary course Practical II- BC4CMP02- Nutritional and Clinical Biochemistry

Total hours of instruction: 36 Hours/week: 2 Credit:1

Objective: To introduce the student protocols of quantitative analysis ofbiomolecules using colorimetric technique and to familiarize qualitative analysis of body fluids

1. Estimation of Carbohydrates: (Colorimetric) (Any 2 to be done)

Quantitation of total sugars by phenol sulphuric acid method

Estimation of reducing sugars by dinitrosalicylate method

Determination of fructose by Roe's resorcinol method

2. Separation and Estimation of Lipids: (Colorimetric) (Any 1to be done)

Estimation of Cholesterol by Zak's method

Determination of saponification value of fats

Determination of iodine number of oils

3. Estimation of Proteins and Amino acids: (Colorimetric) (Any 2 to be done)

Estimation of protein by Lowry's method

Determination of protein by Biuret method

Estimation of tryptophan by Spies and Chamber's method

4. Estimation of Minerals and Vitamins (Colorimetric) (Any 1 to be done)

Colorimetric estimation of iron in foodstuffs by dipyridyl method

Quantitative determination of thiamine in cereals and food

Estimation of ascorbic acid in Lemon juice

5. Qualitative tests of urine: Abnormal constituents) (Any 2 to be done)

Proteins (Coagulation test, sulfosalicylic acid test, test for Bence-Jones proteins)


Sugars (Benedicts test)

Haemoglobin (Benzidine test)

Ketone bodies (Rothera test, Gerhardt's test)

Bile pigments (Fouchet's test, Gmelin's test) Bile salts (Hay's test)

- 1. Experimental Biochemistry: A Student Companion, Beedu Sasidhar Rao & Vijay Deshpande (ed), I.K International Pvt. LTD, New Delhi ISBN 81-88237-41-8, p: p 81-126.
- 2. Introductory Practical biochemistry, S. K. Sawhney & Randhir Singh (eds) Narosa Publishing House, New Delhi, ISBN 81-7319-302-9, p: 15 109.
- 3. Standard Methods of Biochemical Analysis, S. K. Thimmaiah (ed), Kalyani Publishers, Ludhiana ISBN 81-7663-067-5, p: 49- 181, 184 255.



Core 16- BT5CRT12 RECOMBINANT DNA TECHNOLOGY

Total hours of instruction: 108 Hours/ week: 6 Credit: 4

Module I: 25Hrs

Introduction to genetic engineering. Steps of genetic engineering. Enzymes in genetic engineering - Restiction endonucleases, DNA ligases, Adapters, Linkers, alkaline phosphatase, polynecleotide kinase, Terminal transferase, S1 nuclease, RNAase H, DNA poll, Klenow fragment, Taq polymerase, Reverse transcriptase.

Module II: 20Hrs

Gene cloning vectors. Plasmid vectors - features, pUC and pBR322. Bacteriophage vectors - Lambda, M13. Cosmids. Vectors for animal and plant cell. Shuttlevectors. YAC.BAC.

.

Module III: 20 Hrs

Gene transfer methods - CaCl2 mediated, Electroporation, Microinjection, Lipofection. Particle Bombardment, *Agrobacterium* mediated gene transfer. Shotgun and cDNAcloning.Genomic library.

Module IV: 18 Hrs

Screening and Selection of recombinants, Colony hybridization, Marker genes, reporter genes, Insertional inactivation, Blue-white screening and Blotting techniques, Southern, Northern and Western.

Module V:25 Hrs.

DNA sequencing. Chromosomewalking. Application of genetic engineering -. Recombinant insulin. Transgenic plants - Herbicide and pest resistance. Super bug-calabolic plasmids, BT cotton. Molecular pharming. Gene therapy.

References:

- 1. Principles of Gene manipulation and Genomics. S.B. Primrose and R.M. Twyman. Blackwell Publication
- 2. Biotechnology Fundamentals and applications. S.S. Purohit and S.K. Mathur. Agrobotanica publications.
- 3. Gene Cloning and DNA analysis. T.A. Brown. Blackwell Publication.
- 4. Recombinant DNA Genes and Genomes. James D. Watson, Any A candy, Richard M.M, Jan A Witkowski. W.H. Freeman and Company Publication.
- 5. Genes X- Lewin, Jones and Bartlett learning.
- 6. Cell and Molecular Biology by Gerald Karp, Academic Press
- 7. Genomes: T A Brown, John Wiley & Sons

CORE 17- BT5CRT13- ENVIRONMENTAL BIOTECHNOLOGY

Total hours of instruction: 72 Hours/ week: 4 Credit: 3

Module I: 12Hrs

Concept, structure, components and function of ecosystem - producer, consumer, decomposer, abiotic components. Ecological succession, Food chains, food webs, energy flow in ecosystem. Biogeochemical cycles - nitrogen cycle, carbon cycle. Energy resources: Renewable and non renewable energy resources, use of alternate energy resources.

Module II: 15Hrs

Environmental pollution- air, soil and water pollution with suitable case studies, global warming, green house effect, acid rain, smog, hazards of nuclear fallout. Ozone layer depletion, depletion of natural resources, Pesticide pollution

Module III: 20Hrs

Characteristics of waste water –COD, BOD, TOC, Suspended solids, Total dissolved solids, chlorides, acidity, alkalinity. Bacteriological analysis of drinking water, presumptive, completed and confirmed tests, Coagulation, Disinfection by chlorination, Biodegradation of organic compounds. Types of reactions in biodegradation.Biodegradation of hydrocarbons, cellulose and lignin. Molecular biology of biodegradation,

Reference:

- 1. Microbial ecology: Fundamentals and Applications Atlas and Bartha, Pearson Education
- 2. Environmental Chemistry Anil Kumar. De Wiley Eastern Ltd. New Delhi

Module IV: 15Hrs

Treatment of waste water, primary, secondary and tertiary treatment. Biological treatment of waste water- aerobic methods, floc and film based processes Activated sludge process, Trickling filter process, Aerobic pond. Anaerobic process- Methanogenesis, Single and double stage reactors. Solid waste management- anaerobic treatment and land filling. Composting.

Module V:10Hrs

Environmental laws: Environment protection act, Air and Water (Prevention and control of Pollution) Act, Wild life protection Act, Forest conservation Act.

- 1. Biocatalysts and biodegradation Lowrence P Wackett and Daglas Hershberger. ASM Press, Washington
- 2. Environmental Chemistry Anil Kumar. De Wiley Eastern Ltd. New Delhi
- 3. Microbial ecology: Fundamentals and Applications Atlas and Bartha, Pearson Education
- 4. Biotechnology: The Science and Buissiness V. Mopses and R.E. Capes
- 5. Environmental Science: Earth as living planet Daniel B Bottein and Edward. A. Keller, John Wiley Sons.
- 6. Essential Environmental Studies S. P. Misra, S. N. Pande, Ane Books Pvt.Ltd.
- 7.. Ecology and environment Sharma P.D

Core 18 - BT5CRT14 ANIMAL BIOTECHNOLOGY

Total hours of instruction: 108 Hours/ week: 6 Credit: 4

Module I: 10 Hrs

History of animal cell culture. Basic requirements of animal cell culture. Laboratory setupandequipment's.

Module II: 18Hrs

Culture media - natural, synthetic and serum containing media. Role of hormones.Preparation and sterilization of media.Importance of growth factors of the serum.

Module III: 25 Hrs

Primary cell cultures - Anchorage dependent and anchorage independent cells secondary cell cultures - Transformed animal cells, Established/continuous cell lines. Characteristics of cells in culture. Maintenance of cell lines, commonly used animal cell lines-their origin and characteristics.

Module IV: 25 Hrs

Cell differentiation. Stem cells. Organ culture or 3D culture. Large scale culture of cell lines - monolayer culture, suspension culture and immobilized culture. Bioreactors for large scale culture of cells. Insect and virus cell culture.

Module V: 30 Hrs

Application of animal cell culture - Production of monoclonal antibody, Production ofvaccines. Production of specific metabolites. Transgenic animals - Transgenic Mice, fish andcow. Knock-out and Knock-in Technology. Animal cell culture for medical and cancerresearch.

- 1. Animal cell culture (IIIrd edition) A practical approach. John R.W. Masters
- 2. Animal Biotechnology. R. Sasidhara.
- 3. Animal biotechnology Raja, Florence Periera. Dominant publishers New Delhi. 2006.
- 4. In vitro cultivation of animal cells. Open University, Netherlands. New Delhi, Butter Worth Heinemann, 1994.
- 5. Insect Cell Cultures: Fundamental and Applied Aspects. Edited by Just M. Vlak, Cornelis D. de Gooijer, Johannes Tramper, Herbert G. Miltenburger. Kluwer Academic Publishers, New York.

BT5OPT01- Open Course - Paper -I (A/B/C)

BT5OPT01A -TISSUE CULTURE TECHNIQUES

Total hours of instruction: 72 Hours/ week: 4 Credit: 3

Module I: 12Hrs

Introduction to plantcell and tissue culture Construction, Design and basic requirements of plant tissue culture lab

Module II: 15Hrs

Introduction to animal cell culture. Construction, Design and basic requirements of animal cell cultureLaboratory.

Module III: 15Hrs

Plant cell culture medium - Media preparation and methods of sterilization and standardization. Surface sterilization of explants. Factors affecting plant cell culture. Callus culture

Module IV: 15Hrs

Animal cell culture medium - Media preparation and methods of sterilization. Surface sterilization of primary explants. Factors affecting animal cell culture.

ModuleV:15Hrs

Animal cloning, Medical, industrial and agricultural applications of animal cell and plant cell culture.

References:

- 1. Animal cell culture: A Practical Approach John R.W. Masters. Pub
- 2. A text book of Animal Biotechnology- B Singh S K Gautam M S Chauhan S K Singla. The energy and resources Institute.
- 3. Animal biotechnology Raja, Florence Periera. Dominant publishers New Delhi, 2006.
- 4. In vitro cultivation of animal cells Open University, Netherlands. New Delhi, Butter Worth Heinemann, 1994
- 5. Plant tissue culture Theory and Practice S.S Bhojwani and M.K. Razdan., Elsevier
- 6. Plant tissue culture S.P. Misra. Ane Books India
- 7. Plant biotechnology Ignacimuthu, Oxford and IBH pub.
- 8. R.Sasidhara, Animal Biotechnology MJP publishers-Chennai.
- 9. Plant biotechnology J Hammond, et. al., Springer Verlag.
- 10. Practical application of plant molecular biology R J Henry, Chapman & Hall.

BT5OPT01B - BIOTECHNOLOGY FOR SUSTAINABLE DEVELOPMENT

Total hours of instruction: 72Hours/ week: 4 Credit: 3

Module I: 15 Hrs

Natural raw materials: classification, physicochemical and biological properties, exploitation of the

natural waste materials through biotechnology, preparation of nutritive and cost effective substrates for industrial application.

References:

1. Module II: 15Hrs

Chemical fertilizers - disadvantages. Biofertilizers - advantages, types. Nitrogen fixing organisms, *Azospirillum*, *Azolla*, *Rhizobium*, Lichens, *Cyanobacterium*. *Mycorrihza*

References:

Module III: 15Hrs

Solid waste management - Composting, types, different stages in composting, types of composting - pile, windrow composting, microorganisms in composting, temperature profile in composting, advantages of composting, vermicomposting.

References:

- 1. Waste water Microbiology Gabriel Bittan
- 2. Text Book of Biotechnology R.C. Dubey
- 3. Essentials of Biotechnology R.C. Sobi and Suparna S. Pachauri. Ane Books

Module IV: 15Hrs

Biopesticides, biofilters, biopolymers, biofuels, biosurfactants, mushroom cultivation, Biogas production, Waste to energy,

- 1. Essentials of Biotechnology R.C.Sobi&Suparna S. Pachauri. Ane Books
- 2. Biotechnology: fundamentals and Applications Purohith and Mathur, Agrobotanical Publishers, India.

Modul V: 12Hrs

Biotechnology in aqua culture, development of probiotics, diagnostic probes, extraction of marine natural products through biotechnology.

- 1. Biotechnology An introduction by Susan R Barnum, Thomsun Publishers.
- 2. Biotechnology: fundamentals and Applications Purohith and Mathur, Agrobotanical Publishers, India.
- 3. Waste water Microbiology Gabriel Bittan
- 4. Applied Zoology Zoological Society of India
- 5. Essentials of Biotechnology R.C.Sobi&Suparna S. Pachauri. Ane Books
- 6. Biotechnology: fundamentals and Applications Purohith and Mathur, Agrobotanical Publishers, India.
- 7. Environmental biotechnology R.A Sharma
- 8. Text Book of Biotechnology R.C. Dubey
- 9. Advanced Environmental biotechnology S.K. Agarwal
- 10. Biotechnology: fundamentals and Applications Purohith and Mathur, Agrobotanical Publishers, India.
- 11. Comprehensive Biotechnology. Second edition, Elsevier, 2011, Murray Mor. Young (Editor in chief). ISBN-978-0-08-088504-9

BT5OPT01C -IPR AND PATENTS

Total hours of instruction: 72Hours/ week: 54 Credit: 3

Module I: 12Hrs

General guidelines for DNA research, containment facilities and biosafety practices, specialguidelines in India.

Module II: 15Hrs

Forms of IPR - patent, design and copyright: Patents:different types of intellectual property, Introduction to patent law and conditions for patentability; Procedure forobtaining patents; Rights of a patentee; Patent infringements; Biotechnology patents and patents on computer programs; Patents from an international perspective.

Module III: 15Hrs

Copyright: Registration procedure and copyright authorities; Assignment and transfer of copyright, Copyright infringement and exceptions to infringement; Software copyright.

Module IV: 15Hrs

Contents of patent specification and the procedure for patents; (a)Obtaining patents; (b) Geographical indication; (c) WTO; Detailed information on patentingbiological products; Plant breeders' and farmer's rights; Biodiversity; Budapest treaty; Appropriate case studies.

Module V:15Hrs

IPR laws: Rights/protection, infringement or violation, remedies against infringement: civil and criminal; Indian Patent Act 1970 and TRIPS; IPR forms, IPR in India, patents, process of patenting, Indian and International agencies involved in patenting, GATT

- 1. P. Narayanan, Intellectual Property Laws, Eastern Law House.2001
- 2. Meenu Paul, Intellectual Property Laws, Allahabad Law Agency. 2009
- 3. Intellectual Property Law containing Acts and Rules, Universal Law Publication Company.
- 4. John E. Smith, Biotechnology, 3rdEd. Cambridge University Press.
- 5. Prithipal Singh, An Introduction to Biodiversity, Ane Books India, 2007.
- 6. B R Goel, An Introduction to Biodiversity, Arise Pub, 2006.
- 7. Nirmal Chandra Pradhan, Basics of Biodiversity, Anmol, 2008.
- 8. **Biodiversity and Environmental Biotechnology-** PadmanabhDwivedi; S K Dwivedi and M C Kalita, Scientific, 2007. Chapman and Reiss, Ecology principles and applications. Cambridge University.
- 9. Environmental biologyJobes A. M.,,Routledge, London.
- 10. Fundamentals of ecologyOdum E. P and Barret G W. W. B Saunders company, Philadelphia.


Core 19- BT5CRP05 PRACTICAL

RECOMBINANT DNA TECHNOLOGY AND ENVIRONMENTAL BIOTECHNOLOGY

Total hours of instruction: 90 Hours/ week: 4 Credit: 3

- 1. Competent cell preparation
- 2. Transformation of the competent cell
- 3. Isolation of Plasmid
- 4. Enumeration of Total number of heterotrophic bacterial population in water samples
- 5. Bacteriological analysis of drinking water- Presumptive, completed and confirmed tests
- 6. Estimation of alkalinity
- 7. Estimation of acidity
- 8. Estimation of total solids, suspended and dissolved solids
- 9. Estimation of Dissolved oxygen
- 10. Estimation of Chemical oxygen demand
- 11. Estimation of Biological oxygen demand

- 1. Biotechnology: Fundamentals and applications S.S. Purohit and S.K Mathur, Agrobotanica publications.
- 2. Recombinant DNA: Genes and Genomes James D Watson, Any A candy, Richard M.M., Jan A Witkowski. W.H. Freeman and Company Publication.
- 3. Gene Cloning and DNA analysis T.A. Brown. Blackwell Publication.



Core 21 BT6CRT15 PLANT BIOTECHNOLOGY

Total hours of instruction: 90 Credit:4 Hours/ week: 5

Module I: 15 Hrs

Plant tissue culture- a historical approach. Basic requirements and setting up of a plant tissue culture lab, hardening centre/green house.

Module II: 25Hrs

Tissue culture media. Media preparation. Role of growth hormones. Totipotencyandcyto-differentiation, Various stages of micropropagation.

Module III: 20 Hrs

Types of culture-Callus culture, Suspension culture and single cell culture. Somaclonalvariation. Organogenesis and Embryogenesis. Artificial seeds, Meristem culture. Haploid production-ovary, ovule, anther and pollen culture.

Module IV: 20 Hrs

Plant protoplast–isolation, culture and somatic hybridization. Cybrids and hybrids. Applications of protoplast culture. Maintenance and storage of plant cell. Germplasm conservation and gene bank.

Module V: 10 Hrs

Applications of plant cell culture. Gene transfer techniques in plants, Role of *Agrobacterium* in genetransfer. Ti plasmid, Binary vector, Ri plasmid

- 1. Plant tissue culture Theory and Practice S.S Bhojwani and M.K. Razdan., Elsevier
- 2. Plant tissue culture S.P. Misra. Ane Books India
- 3. Plant Breeding B.D. Singh.
- 4. Plant cell and tissue culture S. Narayanaswamy
- 5. Plant biotechnology Ignacimuthu, Oxford and IBH pub
- 6. Plant biotechnology J Hammond, et. al., Springer Verlag
- 7. Practical application of plant molecular biology R J Henry, Chapman & Hall

Core 22-BT6CRT16 INDUSTRIAL BIOTECHNOLOGY

Total hours of instruction: 90 Hours/ week: 5 Credit: 4

Module I: 15Hrs

Introduction to industrial biotechnology, Advantages of bioprocess over chemical process, Fermentation - definition, types -submerged and solid state, applications of fermentation. Industrially important microbial metabolites.

References:

- 1. Principles of Fermentation technology Stanbury et al. Wiley publishers
- 2. Industrial Microbiology Prescot

Module II: 20Hrs

Isolation and screening of industrially important microorganisms, primary and secondary screening. Methods of screening. Identification of the selected organism. Methods of strain improvement - Mutation, Protoplast fusion and Genetic Engineering.

References:

- 1. Principles of Fermentation technology Stanbury et al. Wiley publishers
- 2. Industrial Microbiology Prescot

Module III: 15Hrs

Medium designing in fermentation, Defined and undefined medium, carbon and Nitrogen sources. Precursors, inducers, inhibitors and antifoam agents. Effect of pH, temperature and salt concentration in fermentation. Optimization of the process of fermentation.

References:

- 1. Principles of Fermentation technology Stanbury et al. Wiley publishers
- 2. Industrial Microbiology Cassida

Module IV: 20Hrs

Bioreactor, typical bioreactor, Criteria for the designing of a bioreactor, parts of a bioreactor, Instrumentation of the bioreactor, types of bioreactors – Airlift fermenters, CSTR, Deep bed,Cyclone column and Tower reactors, Mode of culturing of microorganisms -Batch, continuous, fed batch culture systems.

References:

1. Biotechnology: The biological Principles. - Trevan et al., Tata McGraw Hill Edn.

ModuleV: 20Hrs

Methods of downstream processing- centrifugation, filtration and chromatographic techniques. Fermentative production of enzymes - amylase, protease, antibiotics - Penicillin, organicacids – glutamic acid, citric acid, alcohol, Immobilization of microbial cells.

- 1. Principles of Fermentation Technology, P.F.Stanbury, A Whitaker and S.J.Hall, , 2008. Elsevier
- 2. Bioprocess Technology, P.T.Kalichelvan and I Arul Pandi, , 2009, MJP Publishers, Chennai.
- 3. Bioprocess Engineering, M. Shuler & F. Kargi (2002). Prentice Hall (I) Ltd., N. Delhi.
- 4. Bioprocess Technology- Kinetics and reactors, Antan Moser and Philip Manor, 1998, Springer
- 5. Fermentation Microbiology and Biotechnology ,E.M.T. Mansi, C.F.A . Bryce. A.L..Dmain, A.R.Alliman. ,2009, Taylor and Francis. New York
- 6. Industrial Microbiology, Cassida L.E. 1968. John Wiley and Sons Publishers.
- 7. Biotechnology: fundamentals and Applications Purohith and Mathur, Agrobotanical Publishers, India
- 8. Biotechnology: The biological Principles. Trevan et al., Tata McGraw Hill Edn.
- 9. Biotechnology An introduction by Susan R Barnum, Thomsun

Core 23- BT6CBT01- CHOICE BASED COURSE (A/B/C) BT6CBT01A -BIOINFORMATICS

Total hours of instruction: 90 Hours/ week: 5 Credit: 4

Module I: 15 Hrs

Introduction to bioinformatics- definition, history and significance. Careers in bioinformatics, genomics, transcriptomics, proteomics.

Module II: 25Hrs

Collection and storage of database, Submission of sequences, biological databases, NCBI,EMBL, DDBJ, Genbank, PDB, Swissprot, Sequence formats- FASTA/Pearson and EMBL, Genpept, Phylip formats.

Module III: 25Hrs

Alignment of pairs and sequences: definition of sequence alignment- global alignment, localalignment, alignment of sequence pairs- dot matrix analysis, FASTA and BLAST, multiplesequence alignment CLUSTALW

Module IV: 15 Hrs

Computational biology, Rasmol, phylogenetic analysis, homology modeling, Protein function-structure prediction.

Module V: 10Hrs

Applications of Bioinformatics: pharmaceutical industry, immunology, agriculture, forestry, basic research, chemiinformatics in biology, geoinformatics.

- Beginning Perl for Bioinformatics James D. Tisdall; Paperback.Bioinformatics: Sequence and Genome Analysis - David W Mount. Cold Spring Harbour Lab Press, New York.
- 2. Bioinformatics and Molecular Evaluation Paul G Higgs and Teresa K. Attwood, Blackwell Publishers
- 3. Algorithams in Bioinformatics Benson, Anne books
- 4. Developing Bioinformatics Computer Skills Cynthia Gibas, Per Jambeck.
- 5. Molecular Biophysics- Volkenstain M.V, Academic Press
- 6. Stephen Misener and S. A. Krawetz. Bioinformatics Methods and Protocols. Humana Press. 2000.
- 7. Rastogi, S.C, N. Mendiratta, P. Rastogi. Bioinformatics Methods and Applications. Prentice Hall of India, 2004.

CHOICE BASED COURSES

BT6CBT01B NANOTECHNOLOGY

Total hours of instruction: 90Hours/ week: 5 Credit: 4

Module I: 20Hrs

Nanotechnology-definition, advantages applications, material science, nanomedicine emerging trends, scope, research potential, Nanotechnology in India.

Module II: 25Hrs

Nanomaterials, types, examples, nanoemulsions, poly amino acid micelles, dendrimers, albumin designing of nanomaterials, selection of nanomaterials, physicochemical and biological properties, interaction of the drug with nanomaterials

Module III: 15Hrs

Drug delivery- principle, receptor mediated endocytosis, delivering systems, method of targeting, labeling of the carrier, mechanism and site of drug action, Blood brain barrier

Module IV: 15Hrs

Targeted diseases, cancer, respiratory disorders, cardiovascular problems, diabetics, AIDS. Enhanced permeability and retention effect, applications of short interfering RNA

Module V: 15 Hrs

Nanotechnology in clinical diagnostics and therapeutics- nanowires, nanoshells, quantum dots, dendrimers, liposomes, nanopyramids, nanogels.

- 1. An Introduction to materials B.D. Ratner, A.S. Hoffman, F.J. Schoen and J.E. Lemons. Biomatrial Science. Elsevier 2004.
- 2. Nanomaterials and Nanochemistry C. Brechignas, P. Hoody and M. Lemani. Springer-Verlag. 2007.
- 3. Nanotechnology in Catalysis David J. Lockwood. Volume 3, Springer Science, 2007.
- 4. Nanomaterials: Synthesis, Properties and applications. A.S. Eddstein and R.C. Cammarate. Institute of Physics, U.K. 1998.
- 5. Introduction to Nanotechnology John Wiley & sons 2008.
- 6. Microfabrication and Nano manufacturing Jackson MJ, Taylor and Francis, Boca Raton, 2006.
- 7. Peptide derivatized biodegradable nanoparticles able to cross the blood brain barrier. Costantino L, Gandolfi F, Tosi G, Rivasi F, Vandelli MA, Forni F (2005). J Control Release 1981: 84-96.
- 8. Michaelis K, Hoffmann MM, Dries S, Herbert E, Alyautdin RN, Michaelis M, Kreuter J, Langer K (2006). Covalent linkage of aplipoproteine to albumin nanoparticles strongly enhances drug transport into the brain. J PharmacolExpTher 3: 1246-1253
- 9. Zhang D, Tan T, Gao L, Zhao W, Wang. P. (2007). Preparation of azithromycin nanosuspensions by high pressure homogenization and its physicochemical characteristic studies. Drug DevInd Pharm 33: 569-575.
- 10. Nanoscience and Nanotechnology V.S. Muralidharan and A. Subramania. Anne Book Pvt. Ltd, New Delhi.

CHOICE BASED COURSES BT6CBT01C DISEASES AND DIAGNOSTIC BIOTECHNOLOGY

Total hours of instruction: 90 Hours/ week: 5 Credit: 4

Module I: 15 Hrs

Microbes and parasites: Historical introduction; Bacteria, Fungi, Viruses, Protozoas, Helminthes and Arthropods, Prions; Host-parasite relationship; Infection-mode of transmission in infection, factors predisposing to microbial pathogenecity, types of infectious diseases.

Reference:

- 1. Medical Microbiology (1997). Edited by Greenwood. D, Slack. R and Peutherer. J, ELST Publishers.
- 2. Bailey and Scott's Diagnostic Microbiology (2002). Betty A. Forbes, Daniel F. Sahm, Alice S. Weissefeld, Ernest A Trevino. Published by C.V. Mosby

Module II: 15 Hrs

Molecular genetics of Genetic Disorders-Heamoglobinopathies-Sickle cell aneamia, Beta Thalassemia.Musculardisorders-Duchenne's Muscular dystrophy.Triplet disorders-Fragile X syndrome, Huntington's disease, Myotonic dystrophy. Genetic disorders-cystic fibrosis, Alzheimers disease. Chromosomal disorders-autosomal, sex chromosomal.

Reference:

Module III: 20 Hrs

DNA diagnostics of genetic and Chromosomal disorders. Identifying disease genes-position independent strategies, positional cloning. PCR based diagnostics. Ligation chain reaction. Southern blot diagnostics. Array based genetic profiling. single nucleotide polymorphism. Karyotyping analysis, Gbanding, FISH. Comparative genomic hybridization (CGH).

Reference:

- 1. Forensic DNA typing 2nd Edn by John M Butler. Academic Press
- 2. Human Molecular Genetics 2.Tom Strachen and Andrew P read.Garland Publishers

Module IV: 20 Hrs

DNA typing- Specimen collection, acquisition processing and analysis. Disputed paternity analysis. Ancestry- Mitochondrial. Forensic Science-Standard STR testing, Y-STR testing, Mitochondrial sequencing, SNP testing.

Module V:20Hrs

Cancer diagnostics- Special karyotyping, Molecular testing of BRCA1 and BRCA 2.Tumor markers. Viral disease diagnostics-HIV, Avian Flu, Chikungunya, Swine fever-RT-PCR, ELISA, F-Ab testing, Immunoarrays, Electron microscopy.

- 1. Cancer Diagnostics with DNA microarrays. Steen Knudsen. Wiley Publication
- 2. Current Medical diagnostics and treatment.Stephen J McPhee and Maxine A Papadakis. McGraw Hill Lange Publishers
- 3. Emerging infectious diseases By Felissa R. Lashley, Jerry D. Durham. Springer Publishing Company.Infectious disease epidemiology byNelson. Jones and Bartlett Publishers, Inc.
- 4. Genetics. A Molecular approach.2ndEdn. Peter J Russel.
- 5. Molecular diagnostics for the clinical laboratarian by William B Coleman and Gregory J Tsongalis. Humana Press Publishers.

- 6. Genes in Medicine Molecular biology and human genetic disorders. Rasko, I., Downes, C.S. Springer Publication.
- 7. Genes and Disease by Bathesda.NCBI.www.ncbi.nlm.nih.gov/books.
- 8. Essential Medical Genetics, 5th Edition.Michael Connor, M. Ferguson Smith.Wiley Publication.

Core 24 - BT6CRP06 -PRACTICAL

INDUSTRIAL BIOTECHNOLOGY AND PLANT BIOTECHNOLOGY

Total hours of instruction: 90 Hours/week:5 Credit: 4

- 1. Preparation of medium for plant tissue culture
- 2. Surface sterilization of explants
- 3. Inoculation and callus initiation of plant tissue culture
- 4. Meristem culture
- 5. Determine the potability of provided water sample by MPN technique.
- 6. Separation of plasmid by agarose gel electrophoresis
- 7. Isolation of industrially important microorganism
- 8. Secondary screening of industrially important microorganism
- 9. Fermentative production of microbial metabolites-Submerged
- 10. Immobilization of bacteria for metabolite production.
- 12. Screening of the amylase producing isolates from soil.

- 1. Experiments in Microbiology, Plant Pathology, Tissue culture and Mushroom Cultivation K.R. Aneja; WishwaPrakashan, New Delhi.
- 2. Biotechnology Fundamentals and application Purohit and Mathur, Agro botanical Publishers, New Delhi.
- 3. Biotechnology: Fundamentals and applications S.S. Purohit and S.K Mathur, Agrobotanica publications
- 4. Practical Skill in Biomolecular Sciences Rob Reed, David Holmes, Jonathan Weyers, Allan Jones. Logman publishers, U.K.
- Microbiological Applications: A Laboratory Manual in General Microbiology Harold. J. Benson, WCB publishers.
- 6. Plant, Cell, Tissue and Organ Culture Fundamental Methods Gamborg and Phillips, Narosa Publishers.